




Online King Sejong Institute Learner's Manual

<Registration and Level test >

1. After accessing the Online King Sejong Institute(www.iksi.or.kr), Go to [Registration]

The screenshot shows the homepage of the Online King Sejong Institute. At the top left is the logo and name 'King Sejong Institute Foundation'. To the right is a search bar and a language selector set to '한국어' (Korean) with options for 'ENG' and '中文'. Below the search bar are links for 'Login' and 'My class'. A navigation menu contains four items: 'About the Online King Sejong Institute', 'Guide to How to Use', 'Learning', and 'Notice'. The main content area features a large banner for '사이버 한국어 입문·초급' (Cyber Korean Introduction · Beginner) with a sub-header '6개 언어 과정 추가 개강' (Additional 6 language courses begin). The banner lists six languages with their respective flags: 몽골어 (Mongolian), 말레이어 (Malay), العربية (Arabic), 우즈베크어 (Uzbek), 프랑스어 (French), and 힌디어 (Hindi). A '바로가기' (Shortcut) button is at the bottom of the banner. To the right of the banner, a red box highlights a 'Register>' button with a computer icon. Next to it is a 'Login>' button with a document icon. Below these buttons is a 'Notice' section with three items: a lecture on effective online Korean learning methods (dated 2022-10-19, 442 views), a Korean Handwriting Event (dated 2022-10-13, 1421 views), and a photo submission for the 10th anniversary (dated 2022-10-07, 1176 views). At the bottom of the page, a blue banner asks 'Will you start learning Korean that suits your level through the Korean Level Test?' and includes a 'Go to Online level test' button.


2. Click on [Learner – Register]



King Sejong Institute

King Sejong Institute Online Service Register


Please select the type of membership you are in



Learner

Children/Student under 14 years of age
requires legal representative consent.

Register


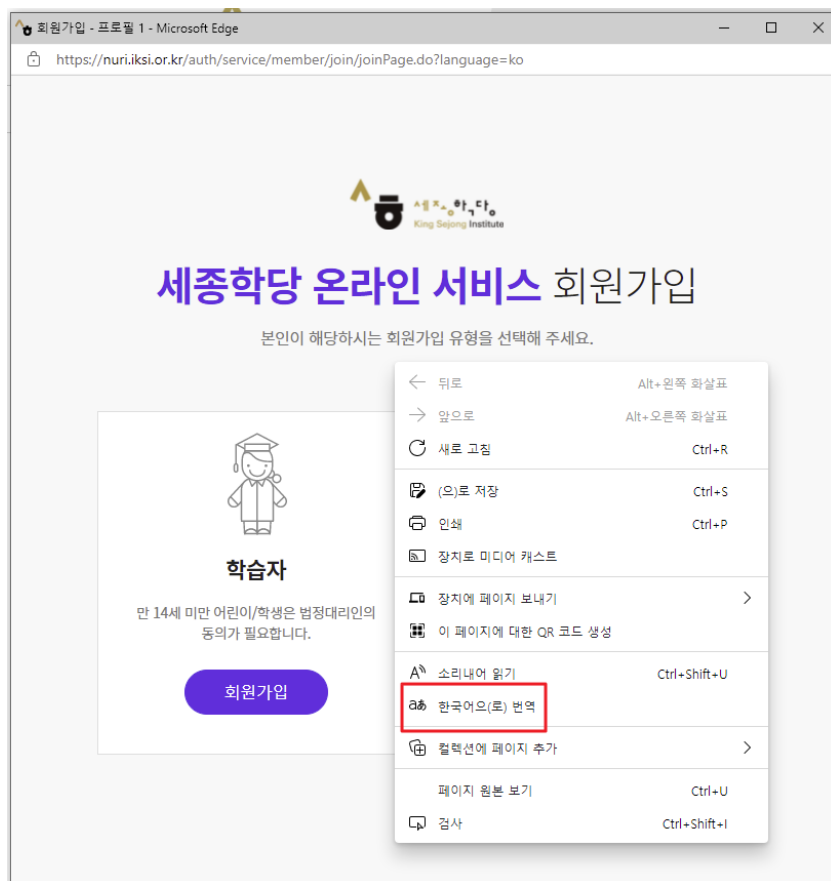


Teacher


Please Join on Homepage and
learn about Korean language education.

Register

3. To view the page in languages other than Korean and English, right click to go to 'Translate to 000' and choose another language on the top right.
(This applies the same on every page)



4. Check on the boxes for the terms and conditions and click [Agree]



King Sejong Institute Online Service Register

Please agree to the Terms and Conditions for Use and Collection of Personal Information.

☒ I agree to all of the Terms and Conditions below.

☒ Terms of Use (required items) ^

[Chapter 1 General Terms]

Article 1 (Purpose)

The purpose of these terms of use is to specify the conditions and procedures of use, rights, obligations and responsibilities of users and this website, and other applicable conditions regarding all services (hereinafter referred to as the "services") offered by the website of the

☒ Personal Information Collection and Usage Agreement (required items) v

☒ Entrustment of personal information handling (required items) v

Agree

5. Click on 'Confirmed' to get the authentication code. Enter the code and click on 'Authentication' and proceed to fill in your information.

Account Information

ID

Please enter your Email.

Certify

Password

Please enter Password.

Password must be between 8 to 20 characters and a combination of alphabets, numbers and special characters.

Confirm Password

Please enter Password.

Personal Information

Nickname

Please enter Nickname.

Check

Name

Family Name

First Name

Gender

☒ Female
 ☐ Male

Nationality

KOREA, REPUBLIC OF

Date of Birth

Year

Month

Day

Receive E-mail?

☒ Yes
 ☐ No

Confirmation under 14 years of age

For Domestic Members Only

☒ 14 years of age or older
 ☐ under 14 years of age

Sign Up

Sejong Institute Online Service

Certify

A verification number will be sent to the e-mail.

※ If you do not receive the authentication e-mail, please check the spam folder.
 It might take about 3 to 5 minutes to receive the e-mail depending on the network connection.

In addition, if you register at Online King Sejong Institute (<https://www.iksi.or.kr>),
 you can use the same id for Nuri Sejonghakdang as well.

If you have any questions, contact us via e-mail.
 (nuri@iksi.or.kr)

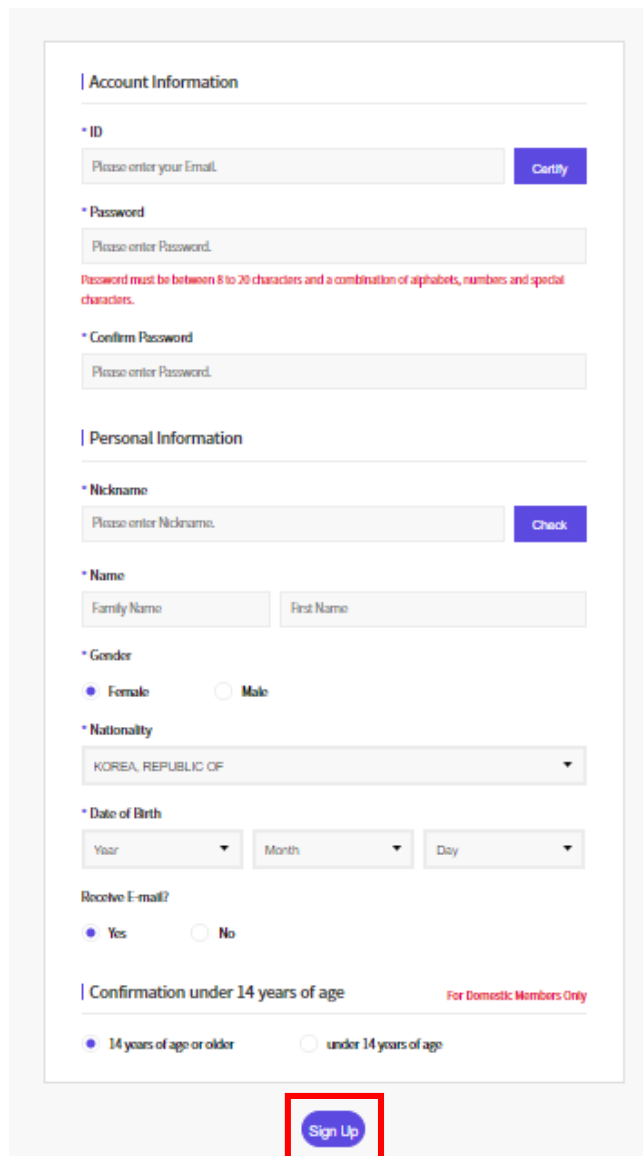
oksi@ksif.or.kr

Getting the authentication number

Please enter the Authentication Code.

Authentication

6. Click on 'Sign Up' to complete the registration.



The registration form is divided into three main sections: Account Information, Personal Information, and Confirmation. The Account Information section includes fields for ID (Email), Password, and Confirm Password, each with a 'Check' button. The Personal Information section includes fields for Nickname (with a 'Check' button), Name (split into Family Name and First Name), Gender (radio buttons for Female and Male), Nationality (a dropdown menu), and Date of Birth (three dropdown menus for Year, Month, and Day). Below these is a 'Receive E-mail?' section with radio buttons for Yes and No. The Confirmation section is titled 'Confirmation under 14 years of age' and includes a note 'For Domestic Members Only'. It has two radio buttons: '14 years of age or older' (selected) and 'under 14 years of age'. At the bottom of the form, there is a blue 'Sign Up' button highlighted with a red square.

| Account Information

* ID
Please enter your Email.

* Password
Please enter Password.
Password must be between 8 to 20 characters and a combination of alphabets, numbers and special characters.

* Confirm Password
Please enter Password.

| Personal Information

* Nickname
Please enter Nickname.

* Name
Family Name First Name

* Gender
☒ Female ☐ Male

* Nationality
KOREA, REPUBLIC OF

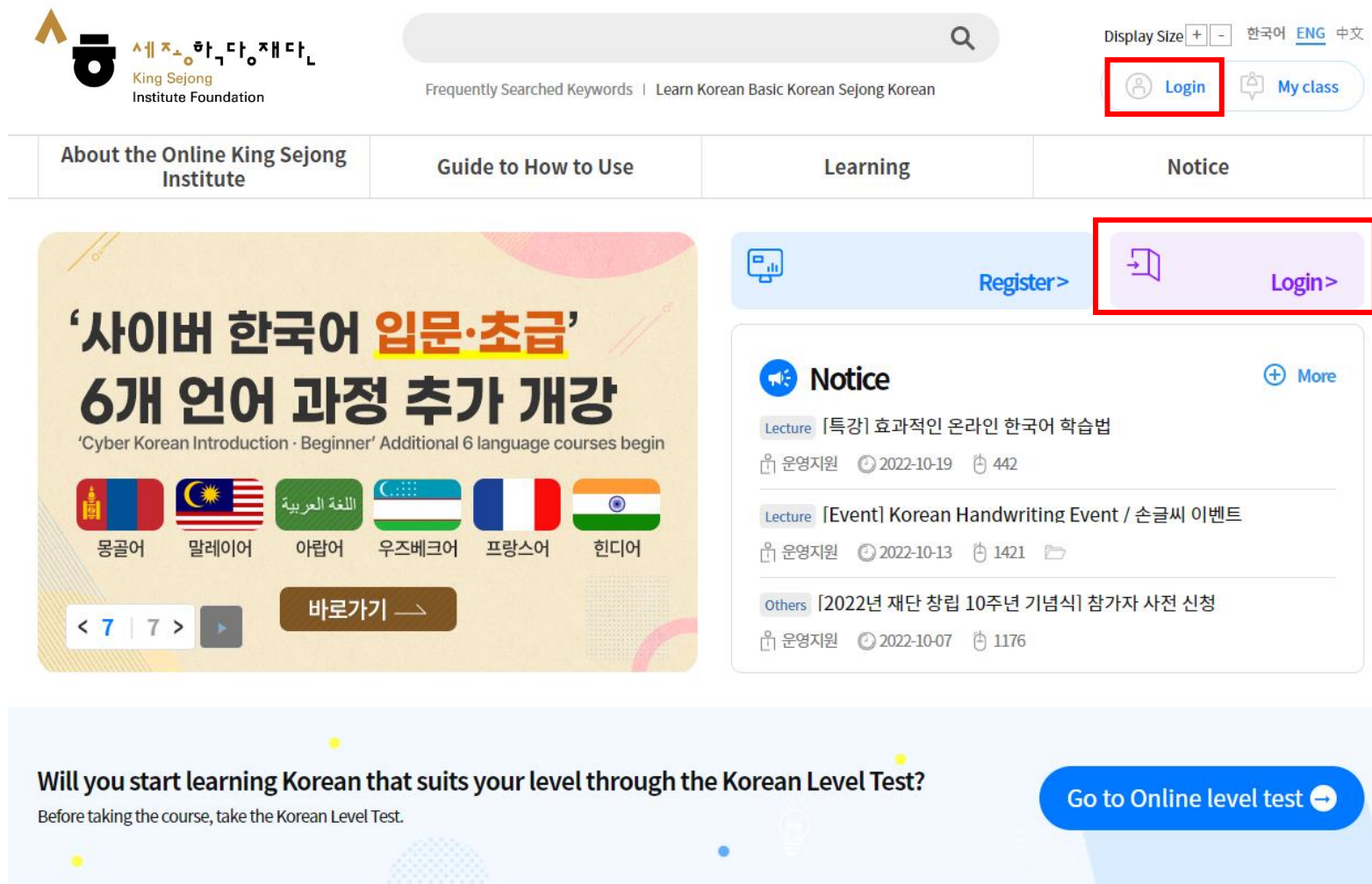
* Date of Birth
Year Month Day

Receive E-mail?
☒ Yes ☐ No

| Confirmation under 14 years of age For Domestic Members Only

☒ 14 years of age or older ☐ under 14 years of age

1. After accessing the Online King Sejong Institute(www.iksi.or.kr), Go to [Login].



The screenshot shows the homepage of the Online King Sejong Institute. At the top left is the logo and name 'King Sejong Institute Foundation'. A search bar is in the top center. On the top right, there are links for 'Display Size', '한국어', 'ENG', and '中文'. Below these are two buttons: 'Login' (with a user icon) and 'My class' (with a book icon), both highlighted with red boxes. A navigation bar below the header contains four tabs: 'About the Online King Sejong Institute', 'Guide to How to Use', 'Learning', and 'Notice'. The main content area features a large banner for '사이버 한국어 입문·초급' (Cyber Korean Introduction · Beginner) with '6개 언어 과정 추가 개강' (Additional 6 language courses begin). The banner lists six languages with their respective flags: 몽골어 (Mongolian), 말레이어 (Malay), العربية العربية (Arabic), 우즈베크어 (Uzbek), 프랑스어 (French), and 힌디어 (Hindi). Below the banner is a '바로가기' (Go) button. To the right of the banner are two buttons: 'Register>' and 'Login>' (with a user icon), the latter highlighted with a red box. Below these buttons is a 'Notice' section with three items: 'Lecture [특강] 효과적인 온라인 한국어 학습법' (Lecture [Special Lecture] Effective Online Korean Learning Method), 'Lecture [Event] Korean Handwriting Event / 손글씨 이벤트' (Lecture [Event] Korean Handwriting Event / Handwriting Event), and 'Others [2022년 재단 창립 10주년 기념식] 참가자 사전 신청' (Others [2022 Foundation Founding 10th Anniversary Commemorative Event] Participant Pre-application). At the bottom, there is a section titled 'Will you start learning Korean that suits your level through the Korean Level Test?' with a button 'Go to Online level test'.

2. Enter your ID and Password

3. Click on the [Login] button



Enjoying an integrated learning center for Korean and
Korean culture through Online

Welcome to King Sejong Institute



Please enter your full email in your ID.



Please enter your password

☐

Stay signed in

☐


Remember User ID

Login

[Register](#)

| [Forgot your ID or password?](#)

1. On the first screen, go to 'Online level test'









Display Size + - 한국어 [ENG](#) 中文

[Logout](#) | [My class](#)

| | | | |
|--|---------------------|----------|--------|
| About the Online King Sejong Institute | Guide to How to Use | Learning | Notice |
|--|---------------------|----------|--------|

‘사이버 한국어 입문·초급’
6개 언어 과정 추가 개강

'Cyber Korean Introduction · Beginner' Additional 6 language courses begin

 몽골어
  말레이어
  아랍어
  우즈베크어
  프랑스어
  힌디어

[바로가기](#)

My class >

Logout >

Notice [More](#)

Lecture [특강] 효과적인 온라인 한국어 학습법
 운영지원 2022-10-19 440

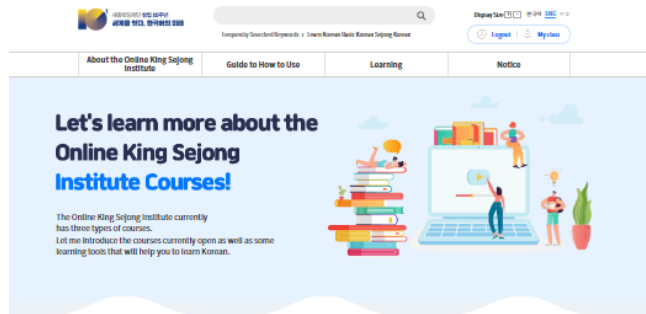
Lecture [Event] Korean Handwriting Event / 손글씨 이벤트
 운영지원 2022-10-13 1421

Others [2022년 재단 창립 10주년 기념식] 참가자 사전 신청
 운영지원 2022-10-07 1176

Will you start learning Korean that suits your level through the Korean Level Test?
 Before taking the course, take the Korean Level Test.

[Go to Online level test](#)

2. After checking the guide, click on 'Start the King Sejong Institute Korean level test.'



Online King Sejong Institute Courses

e-Classes at King Sejong Institute

You can take online classes connected with the King Sejong Institute from around the world. You can listen to kind explanations from native teachers, and can practice with your friends.

Cyber Korean Courses

After enrolling for Korean classes within a set period and being approved, you can start studying. An online teacher will manage your learning and provide feedback on questions and homework.

Cyber Korean Culture Courses

Short videos about Korean culture such as art, pop, travel in Korea, and Korean food. There is a course focused on learning more about Korea through special topics. Check out interesting Korean culture!

Self-study Courses

This is a course for those who want to study Korean by themselves. You can always preview or review materials that you want to learn Korean anywhere, anytime.

Collaboration e-Class

These are courses provided by online organizations cooperating with King Sejong Institute. Various institutions working with King Sejong Institute.



Online King Sejong Institute Take level test

LevelTest

The purpose of this online test is to ensure that King Sejong Institute students are able to be placed in the correct Korean class that matches their Korean level. There is a Beginning and Intermediate test composed of listening and reading portions respectively. There is a three month waiting period to take the same level test again. There is no wait time to take a different level test.

[Guidebook Download\(PDF\)](#) [Supported browsers](#)

Elementary

| Level Placement | Recommended textbooks and online courses |
|-----------------|--|
| 1A | Sejong Korean 1/Cyber Korean Beginner 1 |
| 1B | Sejong Korean 2/Cyber Korean Beginner 1 |
| 2A | Sejong Korean 3/Cyber Korean Beginner 2 |
| 2B | Sejong Korean 4/Cyber Korean Beginner 2 |


Intermediate

| Level Placement | Recommended textbooks and online courses |
|-----------------|---|
| 3A | Sejong Korean 5/Cyber Korean Intermediate 1 |
| 3B | Sejong Korean 6/Cyber Korean Intermediate 1 |
| 4A | Sejong Korean 7/Cyber Korean Intermediate 2 |
| 4B | Sejong Korean 8/Cyber Korean Intermediate 2 |

*You can take Cyber Korean courses anytime, anywhere through the Online King Sejong Institute(<https://www.iksi.or.kr>).


[Start the King Sejong Institute Korean level test.](#)

3. Read the explanation and select the level of the test





세계문화교류재단
King Sejong Institute Foundation

English ▾



Read about the different levels in the table below and choose between the Beginner or Intermediate Test. To be placed in Level 1 or Level 2, choose the Beginner Test and to be placed in Level 3 or Level 4, please choose the Intermediate Test.

The purpose of this test is to grasp your current Korean level and consequently to place you within the correct Korean class. We hope that you will choose your level wisely.

| Level | Ability | Test options |
|---------|--|---|
| Level 1 | You can hold simple greetings in Korean and have a basic command of everyday conversations. | <div style="border: 2px solid red; padding: 10px; text-align: center;"> <p>Beginner Test</p>  </div> |
| Level 2 | You are able to hold short conversations on familiar daily situations, and are able to carry out simple functional conversations on topics such as buying things or asking for directions. | |
| Level 3 | You are able to speak relatively fluently on everyday topics. You are able to give simple explanations on social or abstract subject matters such as holidays, rules, employment etc. | <div style="border: 2px solid red; padding: 10px; text-align: center;"> <p>Intermediate Test</p>  </div> |
| Level 4 | You are able to speak both fluently and accurately on topics related to everyday life. You are able to explain familiar social or abstract subject matters in lengthy paragraphs. | |

4. Check the remaining questions and time, then start the level test


14/20 15:12

Try answering the questions below to ensure there are no problems with the listening tests.

example

Press this button to play the listening file.



Select one, and the answer will be shown in red.




다음은 듣고 알맞은 그림을 고르세요.

①



②



③



④



[Next >](#)


5. Check your Korean level after completing the test

King Sejong Institute online Korean test results

| Name | Nationality | Year of birth | Date of exam | Listening | Reading | Level Placement |
|------|--------------------|---------------|--------------|-----------|---------|-----------------|
| 조현수 | KOREA, REPUBLIC OF | 1996 | 2019.03.26 | 65 | 76 | 1B |

* Level placement result can be adjusted through additional consultation with Korean language teachers or according to each King Sejong Institute's learning condition.

Detailed evaluation result



| Details area | Test Score | Points possible | Percentage correct |
|--------------|------------|-----------------|--------------------|
| Vocabulary | 32 | 44 | 73% |
| Grammar | 40 | 56 | 71% |
| Understand | 65 | 100 | 65% |

- In case of reading questions, you can answer question types that are similar to the ones you have taken. The test is in multiple choice format.

16. 아래 가장 알맞은 것을 고르세요.

백 동생은 요리하는 것을 () 하는 요리하는 것을 좋아하지 않습니다.

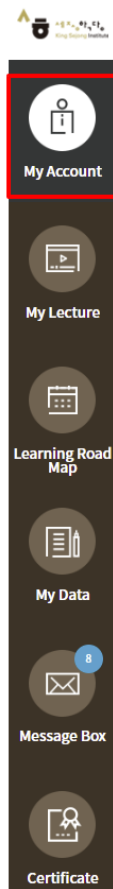
㉠ 좋아해서 ㉡ 좋아하면 ㉢ 좋아하지만 ㉣ 좋아하게

[해설] '동생은 요리하는 것을 좋아한다, '나는 요리하는 것을 좋아하지 않는다'는 반대의 의미입니다. 반대의 의미를 표현할 때에는 '-지만'을 사용하여 문장을 만들 수 있습니다. 백 동생은 요리하는 것을 (좋아하지만) 하는 요리하는 것을 좋아하지 않습니다.

Level Placement-King Sejong Institute(KSI) Level

| Level Placement | Sejong Korean | Level Placement | Sejong Korean |
|-----------------|----------------|-----------------|----------------|
| 1A | Sejong Korean1 | 3A | Sejong Korean5 |
| 1B | Sejong Korean2 | 3B | Sejong Korean6 |
| 2A | Sejong Korean3 | 4A | Sejong Korean7 |
| 2B | Sejong Korean4 | 4B | Sejong Korean8 |

6. You can check your level score at [My Class – My Account – Level Test Results].



My Information

| | | |
|--------------------|-------------------------------------|--------|
| User ID * | <input type="text"/> | |
| Password * | <input type="password"/> | Safety |
| Confirm Password * | <input type="password"/> | |
| Nickname * | <input type="text" value="세종학당재단"/> | |
| Name * | <input type="text" value="세종학당재단"/> | |

| | |
|-----------------|---|
| Gender * | <input type="radio"/> Male <input checked="" type="radio"/> Female |
| Birthday * | <input type="text" value="1986"/> <input type="text" value="1"/> <input type="text" value="1"/> |
| Mobile | <input type="text" value="KOREA"/> <input type="text" value="0101234567"/> |
| Nationality | <input type="text" value="BRAZIL"/> |
| E-mail send out | <input checked="" type="radio"/> Yes <input type="radio"/> No |

Set welcome page

☒ Home
 ☐ My class
 ☐ Last lecture page

[Withdraw Membership](#)
[Cancel](#)
[Save](#)

LevelTest Results

| No. | Rating | Exam Date | Listening | | Reading | Grade | Result |
|-----|----------|------------------|-----------|-----------|---|-------|------------------------|
| 2 | Beginner | 2021.12.23 17:01 | 100 / 100 | 100 / 100 | Attempt similar questions | 3A | Result |
| 1 | Beginner | 2021.09.15 09:53 | 80 / 100 | 96 / 100 | Attempt similar questions | 3A | Result |

7. Print out the Result



 세종학당재단
 King Sejong Institute Foundation


Print


 Close

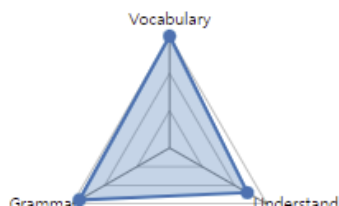


King Sejong Institute online Korean test results

| Name | Nationality | Year of birth | Date of exam | Test option | Listening | Reading | Level Placement |
|---|--------------------|---------------|--------------|-------------|-----------|---------|-----------------|
|  | KOREA, REPUBLIC OF | 1984 | 2021.09.15 | Beginner | 80 | 96 | 3A |

※Level placement result can be adjusted through additional consultation with Korean language teachers or according to each King Sejong Institute's learning condition.

Detailed evaluation result



| Details area | Test Score | Points possible | Percentage correct |
|--------------|------------|-----------------|--------------------|
| Vocabulary | 44 | 44 | 100% |
| Grammar | 52 | 56 | 93% |
| Understand | 80 | 100 | 80% |

8. Save your results in a PDF file

21. 9. 15. 오전 10:57 누리-세종학당 온라인 한국어 레벨테스트 시스템

King Sejong Institute Foundation

누리-세종학당 온라인 한국어 레벨 테스트 결과

*'판정 등급'은 세종학당 반편성 시 세종학당 교원 연단 등을 통해 변경될 수 있습니다.

| | |
|-------|--------------------|
| 이름 | |
| 국적 | KOREA, REPUBLIC OF |
| 출생년도 | 1984 |
| 응시일 | 2021.09.15 |
| 응시 등급 | 초급 |
| 듣기 | 80 |
| 읽기 | 96 |
| 판정 등급 | 3A |

세부 평가 결과

| 세부영역 | 득점 | 배점 | 정답률 |
|------|----|-----|------|
| 어휘 | 44 | 44 | 100% |
| 문법 | 52 | 56 | 93% |
| 이해 | 80 | 100 | 80% |

<https://leveltest.ksai.or.kr/exam/report.do>

1/1

인쇄

대상

페이지

매수

레이아웃

설정 더보기

용지 1장

Canon LBP6300

PDF로 저장


1

세로 방향

인쇄

취소

1. Click on [My Class]



King Sejong Institute Foundation

Frequently Searched Keywords

Learn Korean Basic Korean Sejong Korean

Display Size + - 한국어 [ENG](#) 中文

Login

My class

| | | | |
|--|---------------------|----------|--------|
| About the Online King Sejong Institute | Guide to How to Use | Learning | Notice |
|--|---------------------|----------|--------|

사이버 한국어 입문·초급

6개 언어 과정 추가 개강

'Cyber Korean Introduction · Beginner' Additional 6 language courses begin

몽골어

말레이어

아랍어

우즈베크어

프랑스어

힌디어

< 7 | 7 >

바로가기

Register>

Login>

Notice

More

Lecture

[특강] 효과적인 온라인 한국어 학습법

운영지원

2022-10-19

442

Lecture

[Event] Korean Handwriting Event / 손글씨 이벤트

운영지원

2022-10-13

1421

Others

[2022년 재단 창립 10주년 기념식] 참가자 사전 신청

운영지원

2022-10-07

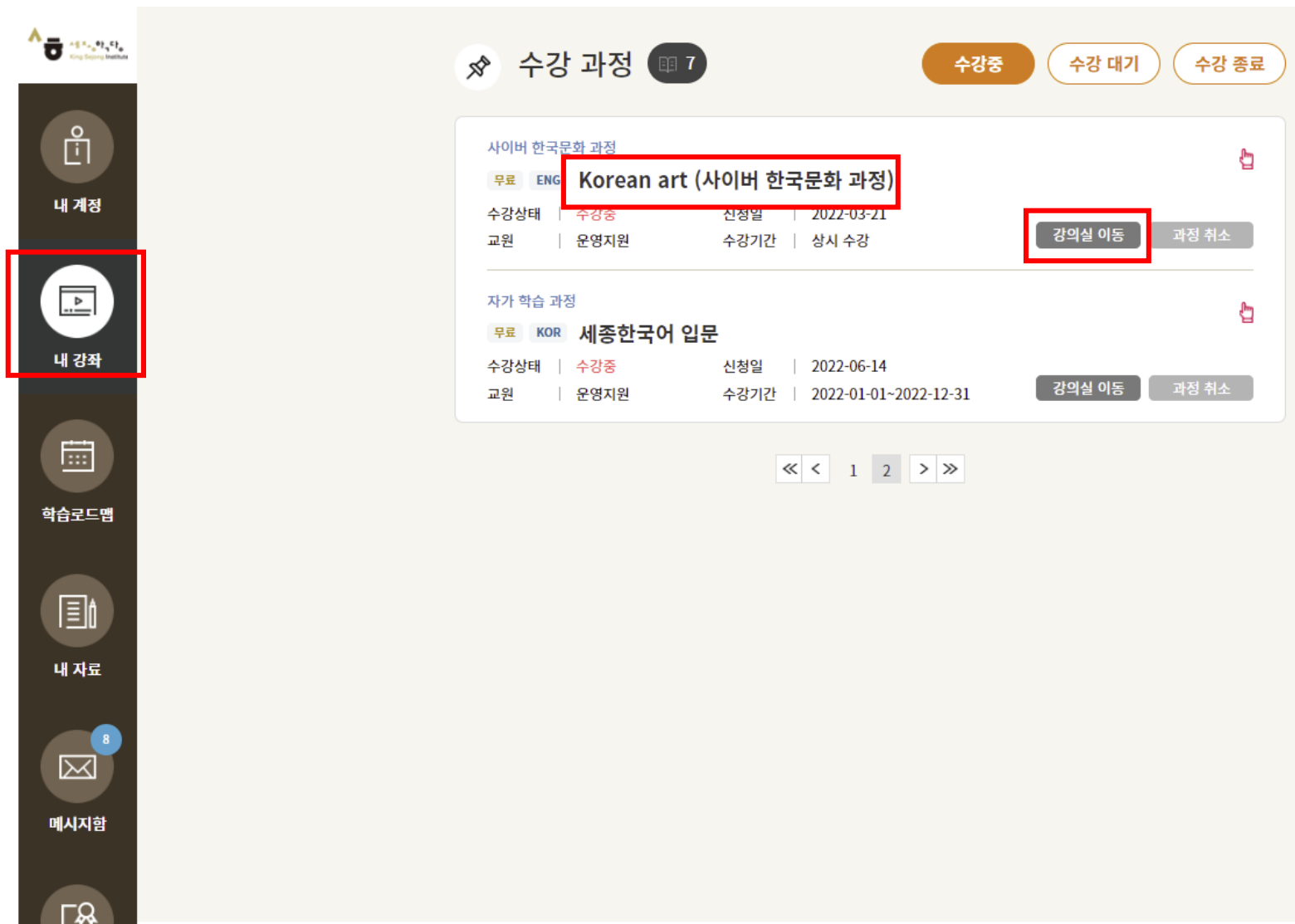
1176

Will you start learning Korean that suits your level through the Korean Level Test?

Before taking the course, take the Korean Level Test.

Go to Online level test

2. Click on [My Lecture] – [Course Name] or [Start] to go to the lecture



The screenshot displays the 'My Class' interface. On the left sidebar, the '내 강좌' (My Lecture) icon is highlighted with a red box. The main content area shows two course cards. The first card, titled 'Korean art (사이버 한국문화 과정)', has its title and the '강의실 이동' (Move to Lecture Room) button highlighted with red boxes. The second card, titled '세종한국어 입문', also features a '강의실 이동' button. At the top, there are buttons for '수강 과정' (7), '수강중' (In Progress), '수강 대기' (Waiting), and '수강 종료' (Completed). A pagination bar at the bottom indicates the current page is 2 of 2.

3. Click on the Lesson you want

4. Click the time you want to learn to proceed with the learning

Korean art (사이버 한국문화 과정)

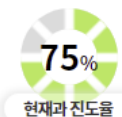
나의 수강 현황
나의 강의실 이동



Korean art Lesson1~3

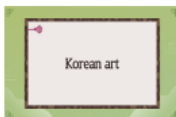
마지막 학습 이어보기

현재 과 학습 방법 : 현재 과 학습 방법 : 순차학습



Korean art

Lesson 1 Korean folk paintings



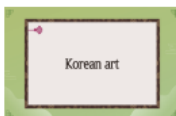
Lesson 1 Korean folk paintings

MP4

00 : 04 : 35



Lesson 2 Painting Korean folk paintings in colors



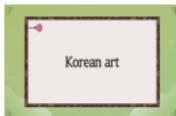
Lesson 2 Painting Korean folk paintings in colors

MP4

00 : 01 : 44



Lesson 3 Making a ramie broom



Lesson 3 Making a ramie broom

MP4

00 : 16 : 23



Korean art book



Korean art book

문서

